

# **Installation and Playing Instructions**



www.boehm-organs.com

Star Collection 2 GST – Style pack for SEMPRA 2.0 – Installation and playing instructions

Version 2.00, 05.07.2023 Art.-Nr. 42232AE

The information contained in this documentation may be changed without announcement and are subject to change without notice by Keyswerk Musikelektronik GmbH & Co. KG does not represent an obligation.

The description contains the current state of information at the time of going to press.

Changes of technical details compared to the descriptions, the information and illustrations in this manual are subject to change without notice.

Keyswerk Musikelektronik GmbH assumes no liability for program errors and for incorrect information in the documentation and its consequences.

© Keyswerk 2023 All rights reserved

Responsible for the content of this website KEYSWERK Music Electronics GmbH Warbersche Str. 32 31675 Bückeburg Germany Phone: 05722 - 905088 Fax: 05722 - 287555 Internet http://www.keyswerk.de E-mail info@keyswerk.de

## Content

General	. 4
Installation	. 4
How to find the data?	. 6
Arpeggios in Star Collection registrations	. 7
GST Plus in Star Collection styles	. 8
Overview Star Collection 2	. 9

#### General

We are glad that you extend your SEMPRA 2.0 with the **Star Collection** software. Our artists have put together a lot of material. The **Star Collection 1** and **2** packages each contain 32 styles that now also use the fantastic **Guitar Strumming Technology (GST)**. Also the extended **GST+** technology with additional guitar fingerings, where only the high or the lower strings are strummed, is used in the Star Collection 1 and 2 styles. And of course the Star Collection styles now also offer **10** (!) fill-ins!

For each Style there is a SONG with 4 Style-Basic registrations (One-Touch Presets), and in many of these presets there are already **arpeggios for the SEMPRA Arpeggiator** stored, many of them from the **Argeggiator Bank 3**, which should therefore be present on your SEMPRA.

These styles are generally very universal. Some of the Intro and Ending patterns for variations 3 and 4 are based on popular tunes. Some styles have special features. For example, it can happen that in variation 1 no bass is played in order to have a longer intro, or in other styles a variation is used as a so-called "bridge" (comparable to the middle section or trio in a song). Such a "bridge" seems to take an inappropriate special position within the 4 variations at the first moment. But if you play a suitable title you are happy to have a suitable accompaniment for this special passage.

In the "Disco Fox"-style "Howard Medley" only the fourth variation is a triplet rhythm. If you now play a Howard Carpendale medley, you can use the fourth variation for "Hello again".

Surely you will notice when listening to the styles how much detail work has gone into the instrumentation of the intros and endings to variations 3 and 4. Your SEMPRA can use separate playing parameters for intros and endings. This is especially interesting for highlighting certain leading elements of the arrangements only in the intro or ending. Often this has been applied in the form of timbre change, dynamic gradation, change of range, reverb content, etc.

#### Installation

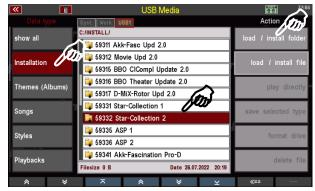
The **Star Collection 2 GST** styles and SONG registrations are installed from the USB stick belonging to your SEMPRA with the factory data into the instrument.

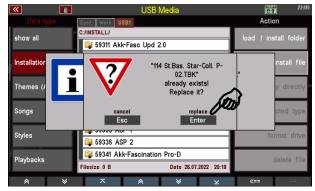
The installation is carried out in the same way as described below, regardless of whether you install the **Star Collection 2 GST** as a full version or as an update of the previous Star Collection 1. The installation data is identical for both versions. If an earlier Star Collection 2 version is already installed, this is updated by the new installation of the GST version.

**Attention**: If you have received the package as an "arc" file (archive file) by email, please first copy this file on the PC into the top directory of your factory data stick (or another USB stick, which must however be formatted on your SEMPRA). When you insert the stick into the SEMPRA, the system recognizes the archive file and asks you whether the archive should be unpacked. Confirm with ENTER. The installation folder for the "**Star Collection 2**" package is now created on the stick (we recommend that you delete the arc file from the stick again after installation, otherwise you will always be asked whether the file should be unpacked when you insert the stick in the future.

You can now proceed with the actual installation on the SEMPRA:

- Insert the USB stick with the installation data into one of the USB sockets of your SEMPRA.
- Press the **[USB]** button to open the USB menu in the display.
- Tap the **Installation** data type on the left (the field is displayed in red).
- Place the cursor on the "59332 Star Collection II" folder using the data wheel or the up/down cursor keys (but do not open the folder!).
- Tap the "Load/Install folder" field on the right side.
- The display asks whether you really want to install the data. Confirm with **[Enter]**.
- The styles are now loaded. You can then exit the USB menu again (press the [ESC] or [USB] button).
- If you install the Star Collection 2 GST as an update over an already existing Star Collection 2, the display will inform you that some files are already available. Confirm these queries with [Enter] in each case. The new data will then be loaded and replace the previous versions.
- You can then exit the USB menu (press the [ESC] button or the [USB] button).







**Attention:** Please note that factory data, including the Star Collection packages, are always installed on an **account-specific** basis. If you use additional user accounts on your SEMPRA and the Star Collection styles are also to be used in these accounts, you may have to perform the installation again for these additional accounts!

#### How to find the data?

The "**Star Collection**" SONGS with the example presets can be found in the Firm SONG Bank 14 "**St.Bas. Star-Coll.**". Call up this bank e.g. via the **SONG filter** button **[Bank]** (press 2x, if not already selected) and then scroll to the corresponding bank position.

Confirm with **[Enter]**. The SONG list on the left of the display now shows the **Star Collection** SONGs.

Alternatively, you can call the **STYLE BASICS genre** for the SONG list. All **Star Collection** SONGS are assigned to this genre.

Press the SONG filter button [Genre] (press 2x if necessary, if not already selected) and select the genre "Style Basics" from the list.

Confirm with [Enter].

The SONG list on the left now shows the SONGS of the genre "Style Basics", here among others the **Star Collection** SONGS.

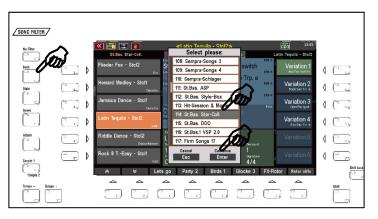
SONGS of the Star Collection packages can be recognized by the abbreviation **Stcl1** or **Stcl2** in the SONG name.

You can find the **Star Collection** SONGs also with activated genre "**Style Basics**" and together activated SONG filter buttons [**STYLE**] + [**GENRE**]:

• First, tap the SONG filter button [Genre] twice. The list for selecting the SONG genres appears in the display.

	«Snanish night - Stel2»		(N) 22.11
Style-Basics	Select please:	-)	Spanish night - Stcl2
44 Flieder Fox - Stcl2	Popular	EX1-1	Maniation
44 Flieder Fox - Stcl2 Str St.Bes. Ster-Coll Fox Lowe	Classical	co dyn.1 2 Fx1-1	Variation 1 Flamenco dyn.1
45 Rumba 2-Gitarren -	Theatre organ	nd EX1-1	Variation 2
St.Bas. Star-Coll Latin 1	Church/Worship	nd	Shadow's Git sFX
46 Rumba der Nacht -	Christmas	FX1-1	Variation 3
St.Bes. Star-Coll Latin Peda	Sound-Basics	FX14	Brill Tr. pit.V
47 Slow waitz soft - Stcl2	Style-Basics	nd	Variation 4
St.Bas. Star-Coll Waltz No	User 1	nd	Val lation 4 Str.romantic 2
48 Spanish night - Stol2	User 2		Variation 5
46 Spanish hight - Stci2 Sp St.Bas. Star-Coll. Discofox Tem	User 3	Barcount	
49 Swing Lady Tramp - 11	Cancel Continue	1	Variation 6
Stcl2 Tran St.Bas. Star-Coll. Swing/Jazz C	Esc Enter	Signature 4/4	
	Party 2 Birds 1	Glocke 3 FX-R	otor Rotor sl/fs

• Select the Style Basics genre here and confirm with [Enter].





 Now switch on the two SONG filter buttons [Style] and [Genre] in combination (the LEDs in both buttons light up).



 The SONGs now appear in the SONG lists of the corresponding accompaniment categories, which you can select via the 12 category buttons in the ACCOMPANIMENT SELECT group.

The **Star Collection** styles occupy the firm style bank 14 (Star Collection). They are assigned to the corresponding categories and subgroups in the Style selection.

Styles of the Star Collection 1 GST and Star Collection 2 GST packages can be recognized by the abbreviation "Stcl1" or "Stcl2" behind the style name.

ACCON	IPANIMENT	SELECT/			D	w	
Pop	R & B	Dance	Discofox	Jive	Latin		Style
							Arpeg.
Folk	Jazz	Fox	Waltz	March	Special		Arpeg.
							Sidelin
Bassdrum	Snare	HiHat	Cymbal	Tom	Tambourine	Perc. 1	Perc. 2

<b>«</b>	Select Style	22:12	
Category		Group	
Pop/Beat	Star Collection	German	
ropioode	011: Sommernacht Beat - Stcl1	Connun	
R&B	018: Rock you b Stcl1	Party	
	026: Sempre Italy - Stcl1		
Dance/Modern	042: Disco Fischer - Stcl2	Alpin	
Discofox	043: Disco Venus - Stcl2	Oldies	
	oue: Spanish Night - Stcl2		
Jive/R'n'R	061: When y. soft Disco - Stcl2		
Latin	013: Bee Gees 8-Beat - DOO	Song	
	Time sig.: 4/4 Tempo: 116	Song	
\$ X	🖉 🔗 🛛 Style Playback A	rpeggio Sideline	

#### **Arpeggios in Star Collection registrations**

Many SONG presets of the new Star Collection GST now also contain arpeggios from the pool of the factory arpeggio banks 1...3. Attention: These arpeggios will only sound if the app **SEMPRA 2.0 Arpeggiator** (Art.-No. 41162) is installed on the SEMPRA. For all arpeggios used to sound, **Arpeggiator Bank 3** (Art.-No. 42403) must also be available.

Registrations with a stored arpeggio can be recognized by a check mark at the top of the Arpeggio field of the basic screen after being called up:

Attention. The arpeggios are not always active immediately with the preset call. But they can be switched on at any time and then play along.

💌 🗮 📷 🔳	«Spanish night - Stcl2»	22:11 22:11
Style-Basics+Discofox	Parts Arpeggio (√) Sideline (-)	Spanish night - Stcl2
26 Sempre Italy - StcH StBas.Star-Coll Discofox	Loverlett 1 FX24 Str.Backgr.dark Loverlett 2 FX24 Loverlett 2 FX24	FX1-1 FX1-1 Flamenco dyn.1
42 Disco Fischer - Stcl2 St.Bas. Star-Coll Discofox	No Sound No Sound Upper left 1 No Sound No Sound	FX1-1 Variation 2 Shadow's Git sFX
43 Disco Venus - Stcl2 St.Bas. Star-Coll Discofox	Pedal 1 FX3-1 Soctored	FX1-1 Variation 3 FX1-1 Brill Tr. pit.V
48 Spanish night - Stcl2 StBas.Star-Coll Discofox	Orgelbass 1 Pd No Sound Pedal MID out Upper MID out No Sound No Sound	Variation 4
61 When y. soft Disco - Stcl2 StBas.Star-Coll Discotox	Style Spanish Night - Stcl2 Tempo Barcount	Variation 5
13 Bee Gees 8-Beat - DOO StBes.DOO Discotox		Variation 6
l ⊗ 🛛 🛛 🖇 Le	ts go Party 2 Birds 1 Glocke 3	FX-Rotor Rotor sl/fs

#### **GST Plus in Star Collection styles**

The Star Collection styles now also use the Böhm **GST** guitar technique with authentic guitar strummings and runs.

You can recognize the GST tracks in the Style Editor by the **Chord** parameter, under which the respective fingering or playing technique used is listed.

≪ 式 🗊 🔳 💿 🛛 Style «Span	ish Night - Stcl2≫	22:12
Basic Intro/Ending Commons Drums   Active Octave Submix Combo 1   Yes 0 Combo 1 Combo 1	et (6) Partiture	Listen to original
Steel.Gt warm	Chord: Open 2 0	Restore current part
127 65 127 50 127 0 63 -10	Velo. offset 0 1	Restore arrangement
	Retrigger mode soft attack	ntro / Ending individual
0 0 0 0 0 0 0 0 0 0 0 0 0 0 0 0 0 0 0	Realtime transpose 6/7/7+ from c1 (60)	Restore part to standard
Bonm		Shr (
Bass Drums Chord 1 Chord 2	2 Phrase 1 Phrase 2 Pad	Extra

In addition, the new **GST Plus** guitar fingerings have also been used in many styles of the Star Collection. Here, the "guitarists" of the accompaniment also play chords in which only the lower or only the higher strings of the guitar are strummed.

## **Overview Star Collection 2**

### Styles in Firm Style bank 14 "Star Collection" SONGS in Firm SONG bank 14 "St.Bas. Star-Coll."

Bank	Number	Name
114	001	8-Beatrock Party - Stcl
114	002	8-Beat light - Stcl1
114	003	Blues - Stcl1
114	004	Boney M. Medley - Stcl1
114	005	Dance Trouper - Stcl1
114	006	Disco YMCA - Stcl1
114	007	Howard Medley - Stcl1
114	008	Jamaica Dance - Stcl1
114	009	Soft US 16 Beat - Stcl1
114	010	Some broken - Stcl1
114	011	Sommernacht Beat - Stcl1
114	012	Sonne in der Nacht - Stcl
114	013	Swinging Twist - Stcl1
114	014	Uni. 16 Disco - Stcl1
114	015	Waltz half tempo - Stcl1
114	016	Wind soft 8-Beat - Stcl1
114	017	Rock 8 TEasy - Stcl1
114	018	Rock you b Stcl1
114	019	Rocking Beat - Stcl1
114	020	Rosegard. CBeat - Stcl1
114	021	Rote L. Shuffle - Stcl1
114	022	Route 66 Swing - Stcl1
114	023	Sarahs Softbeat - Stcl1
114	024	Fast Pop-Beguine - Stcl1
114	025	Sehnsuchts Walzer - Stcl
114	026	Sempre Italy - Stcl1
114	027	Sentimental Swing - Stcl1
114	028	Sexbomb Disco - Stcl1
114	029	Slow 6-8 Motion - Stcl1
114	030	Slow Swing - Stcl1
114	031	Smooth OperBeat - Stcl1
114	032	So whats - Stcl1



BÖHM Organs KEYSWERK Musikelektronik GmbH Warbersche Str. 32 31675 Bückeburg Germany Tel.: +49 5722 905088 Internet www.boehm-organs.com E-Mail info@boehm-organs.com